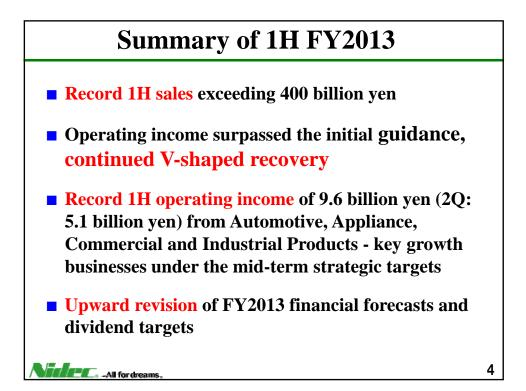
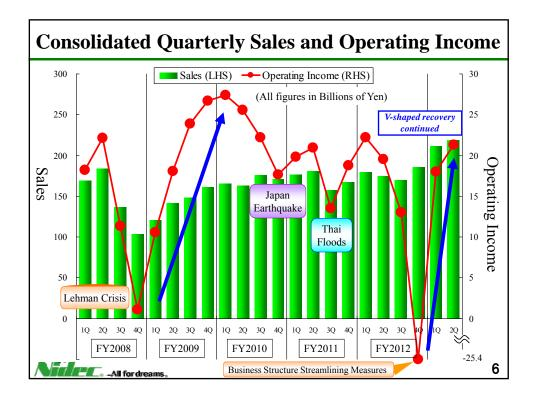
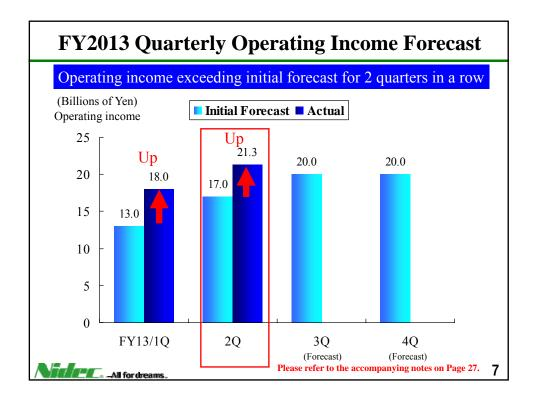


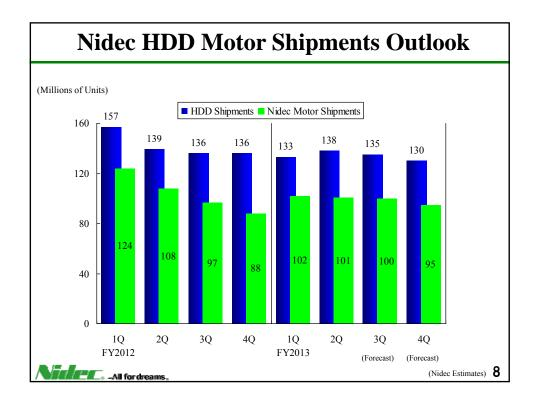
Millions of Yen, except for EPS and FX Rates	1H/FY2012	1H/FY2013	Change	Revised FY2013 Forecast	
Net Sales	353,540	429,634	+21.5%	850,000	
Operating Income	41,723	39,337	-5.7%	80,000	
Operating Income Ratio	11.8%	9.2%		9.4%	
Income before Tax	36,577	38,441	+5.1%	78,000	
Net Income	26,199	27,103	+3.5%	55,000	
EPS (Yen)	195.28	201.99	+3.4%	404.26	
Dividend (Yen)	45.00	45.00	-	90.00	
FX Rate (Yen/US\$) Average : Term end :	79.41 77.60	98.85 97.75	+24.5% +26.0%	95.00 (Assumed)	

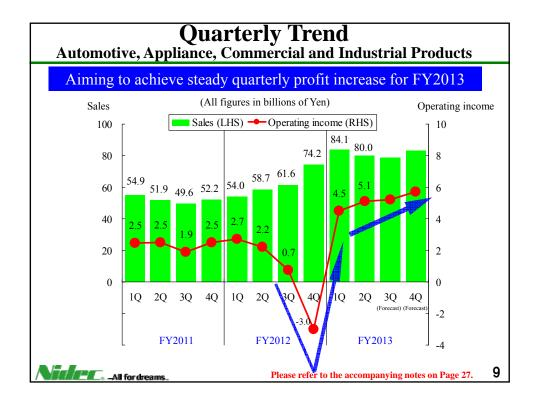


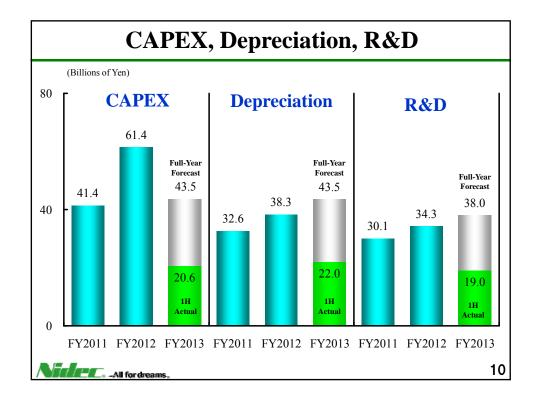
	Initial FY2013 Forecast (announced April 23)		Previous FY2013 Forecast (announced July 23)		Revised FY2013 Forecast		
Billions of Yen, expect for EPS, Dividend and FX Rates	Apr-Sep Forecast	Full-Year Forecast	Apr-Sep Forecast	Full-Year Forecast		Apr-Sep Results	Full-Year Forecast
Net Sales	380	800	400	820		429.6	850
Operating Income	30	70	35	75		39.3	80
Operating Income Ratio	7.9%	8.8%	8.8%	9.1%		9.2%	9.4%
Income Before Tax	29	68	34	73		38.4	78
Net Income	21	50	24.5	53.5		27.1	55
EPS (Yen)	155.92	371.25	182.59	398.72		201.99	404.26
Dividend (Yen)	40	85	40	85		45	90
FX Rate (Assumed)	JPY 95/\$ JPY 125/€	JPY 95/\$ JPY 125/€	2Q onward JPY 95/\$ JPY 125/€	2Q onward JPY 95/\$ JPY 125/€	Ť	Average JPY 98.85/\$ JPY 130.00/€	3Q onward JPY 95/5 JPY 125/€



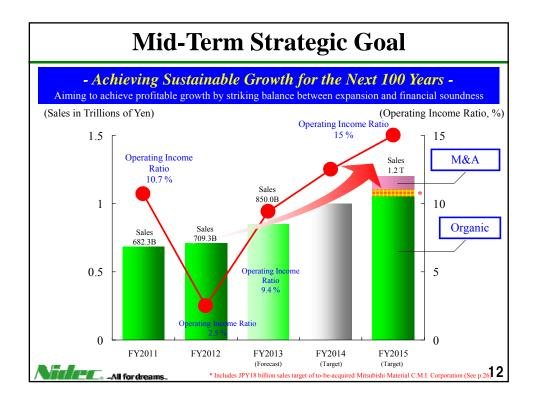


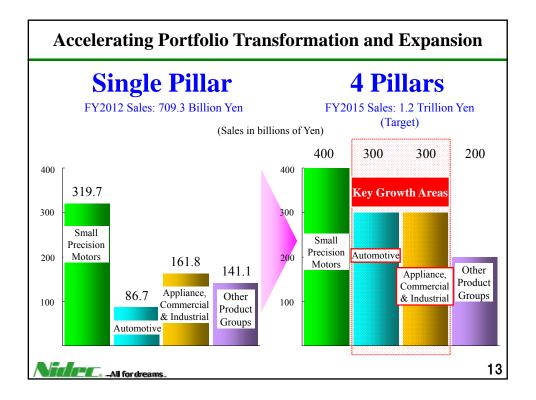


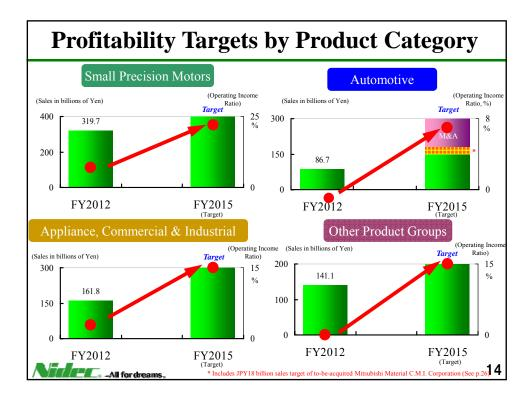


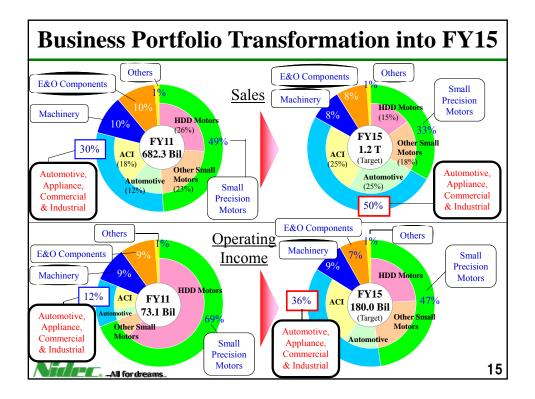


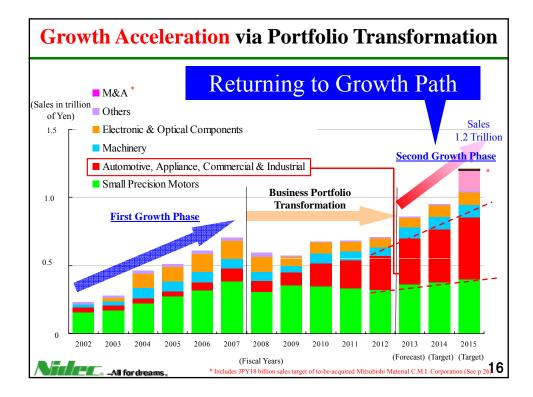





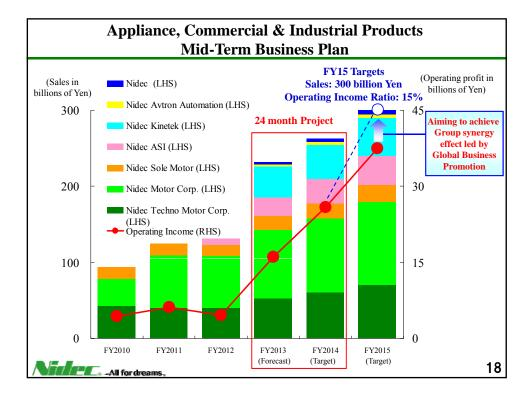




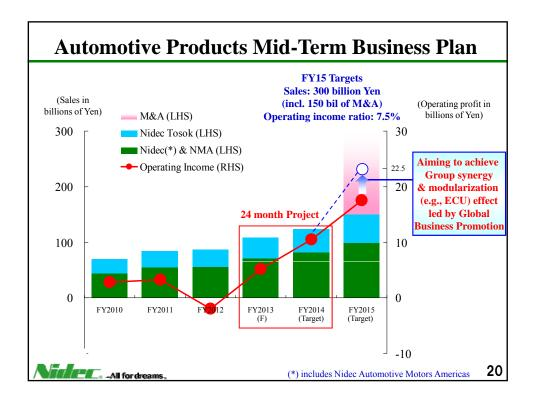














HDD Motors	Other Small Motors				
All for dreams. Nidec	Nidec Nidec Sankyo Nidec Copal Nidec Copal Electronic:				
HDD Motors	For IT & AV equipment For IT & AV equipment Actuator units for air conditioners	e equipment Small brushless Do Small brushless Do Actuator units for washing Actu	c motors Fans Fans tor units for sanitary products & water supply facilities		
	Vibration motors	Actuator units for refrigerators	Hot water supply actuator Medical tube pump		

