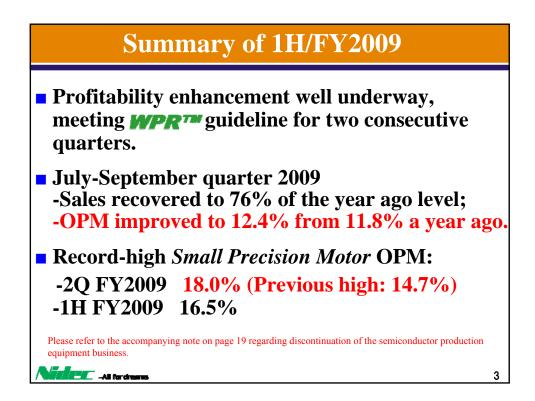
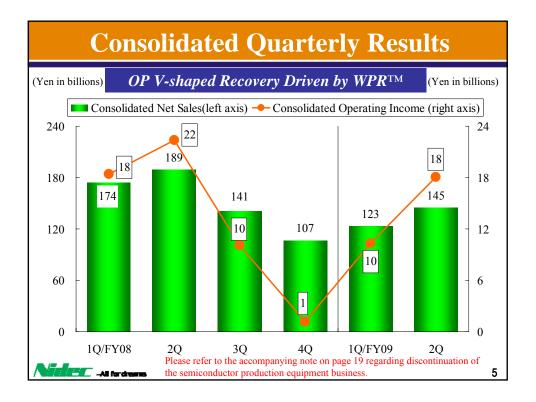


Consolidated Profit/Loss					
(Yen in millions)	1H/FY08	1H/FY09	Change (%)	FY09 Forecast	
Net Sales	363,276	268,743	(26.0%)	570,000	
Operating Income	40,778	28,321	(30.5%)	58,000	
Operating Income Ratio	11.2%	10.5%	-	10.2%	
Income before Tax	43,379	22,474	(48.2%)	55,000	
Net Income	27,840	13,788	(50.5%)	35,000	
EPS	192.06	98.99	(48.5%)	251.27	
FX (Yen/US\$) Ave. Average Term-end	106.11 103.57	95.49 90.21	(10.0%) (12.9%)	90.00	

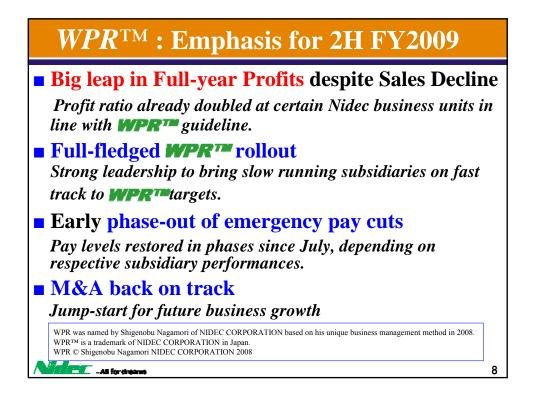


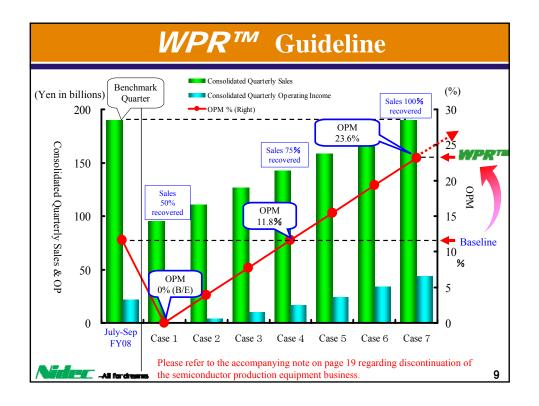
Upward R	levisio	n to F	Y2009	Guida	ance
			_		
(Yen in millions)	Net Sales	Operating Income	Income before Tax	Net Income	EPS
2nd Revision	570,000	58,000	55,000	35,000	251.27
FY 1st Revision	550,000	50,000	47,000	30,000	215.38
Original	550,000	45,000	43,000	27,000	193.84
 WPR[™] profita Over 70% of the toward WPR[™] 	Group's b	•		g steady co	ourse
- Continued initiat	ives eyein	g perfectio	on on a gro	oup-wide sc	cale.
Theme-specific r friendly, compact, l	narket den half-price).	nand perk	ing up <mark>(ene</mark>	rgy-saving,	eco-
- Forward-looking new markets, new					
	ease refer to the a e semiconductor			garding discontinu	ation of

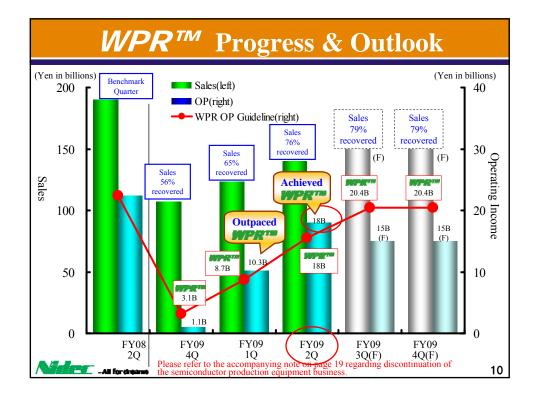


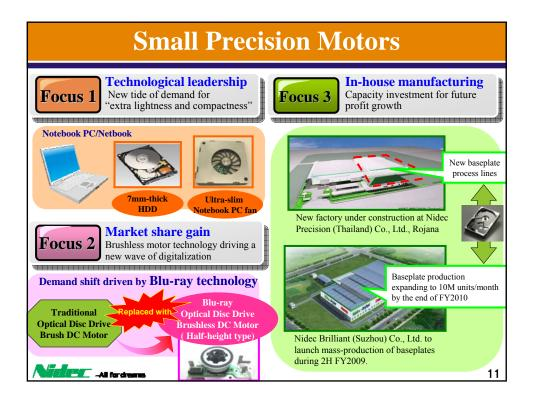
ſ	1H FY2	2009 OP	FY2009 OP Forecast		
Yen in millions	Previous Forecast	Actual	Previous Forecast	Revised Forecast	
Nidec Sankyo	1,000	2,012 🗖	4,000	5,000 🔻	
Nidec Copal	1,000	1,808 🏲	3,800	4,600 🛪	
Nidec Copal Electronics	500	682 🛪	2,300	2,300	
Nidec Tosok	450	513 🗡	1,250	2,370 🗖	
Nidec Servo	200	359 🛪	1,000	1,000	
Nidec-Read	50	161 🗡	500	600 🗡	

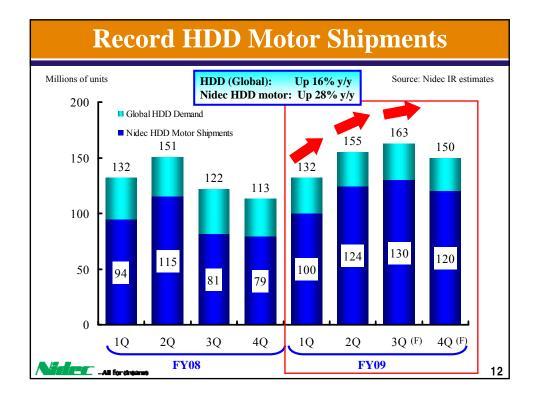


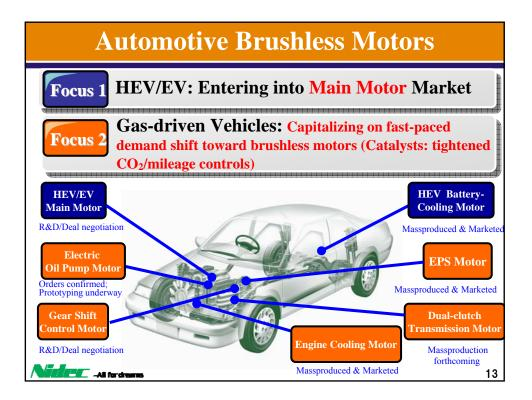


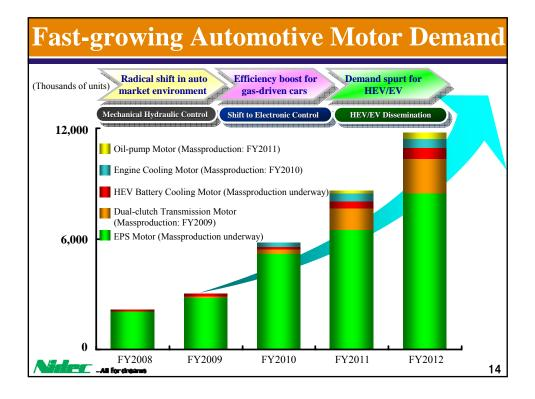


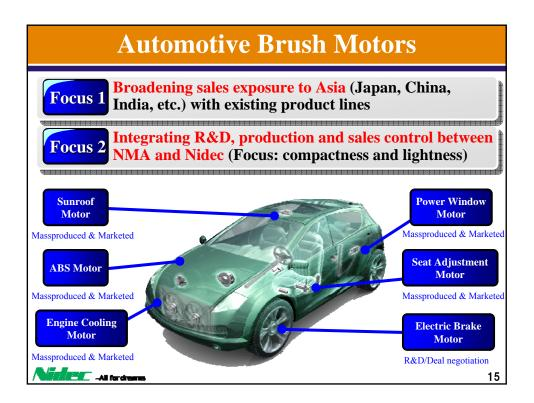


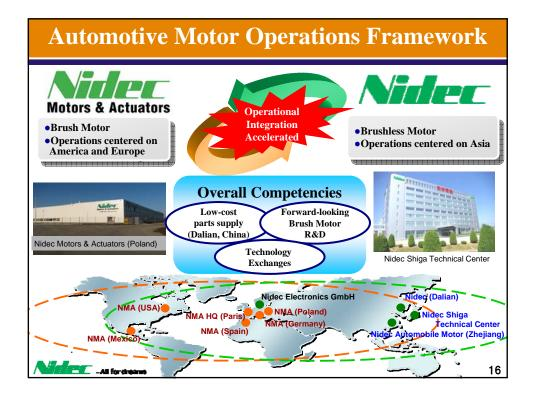


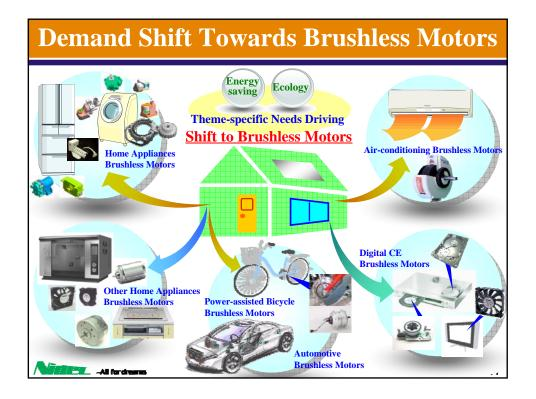


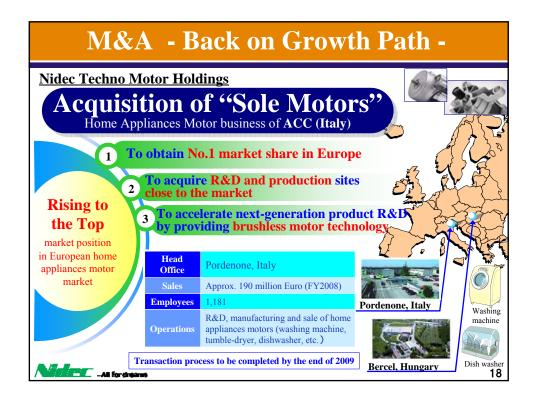






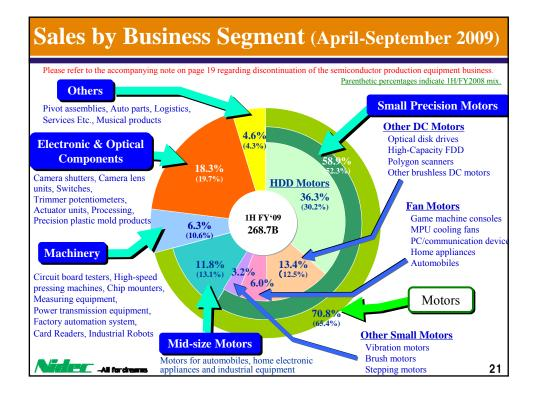


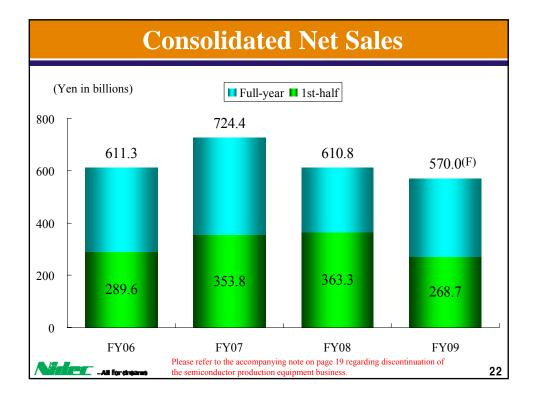


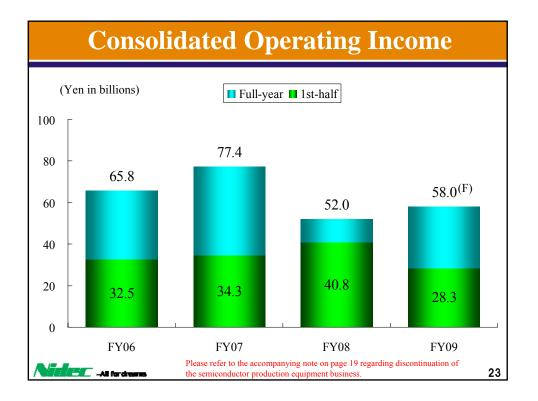


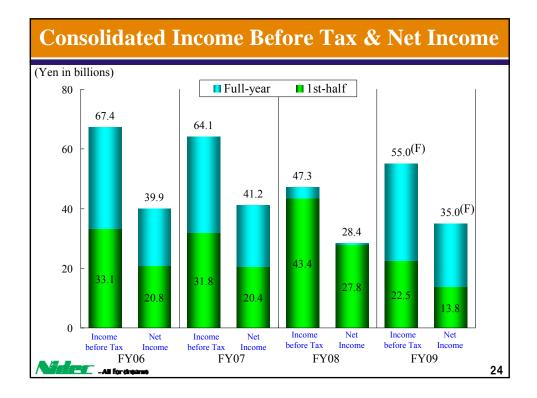


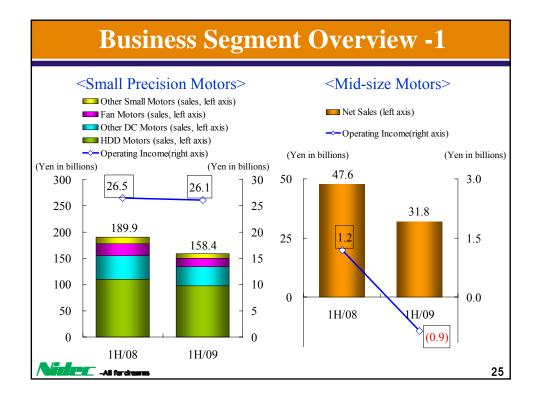


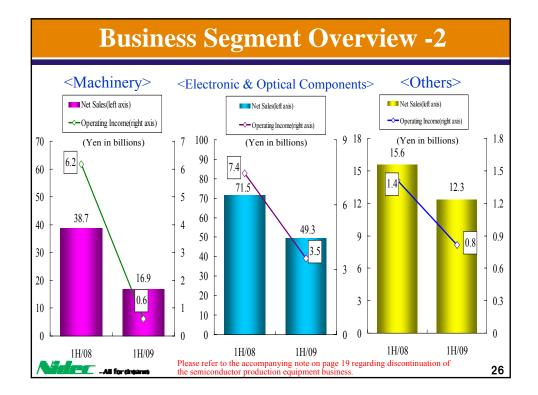


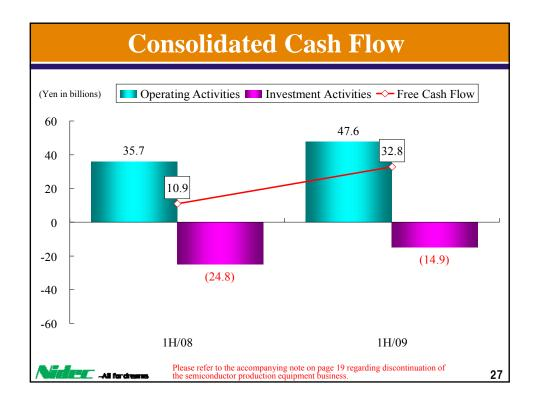


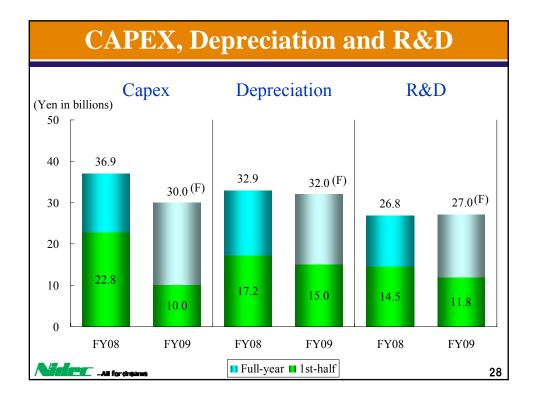


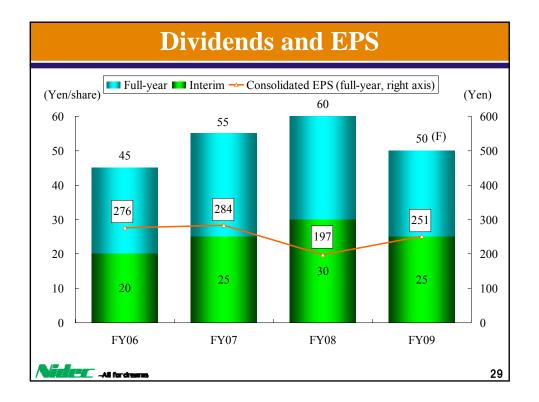












(Yen in	Net Sales			Operating Income			Net Income		
millions)	1H/2008 Actual	1H/2009 Actual	FY2009 Forecast	1H/2008 Actual	1H/2009 Actual	FY2009 Forecast	1H/2008 Actual		FY2009 Forecast
Nidec Sankyo	58,135	33,217	77,000	5,037	2,012	5,000	4,902	474	2,500
Nidec Copal	45,011	29,272	64,000	4,008	1,808	4,600	2,774	1,151	2,800
Nidec Tosok	13,477	10,327	20,000	1,191	513	2,370	713	-770	300
Nidec Copal Electronics	15,667	10,689	25,000	1,887	682	2,300	1,063	357	1,200
Nidec Servo	15,474	9,613	20,000	1,225	359	1,000	1,007	323	700
Nidec-Read	5,557	2,556	5,600	1,170	161	600	714	125	380
Total	153,321	95,674	211,600	14,518	5,535	15,870	11,173	1,660	7,880

